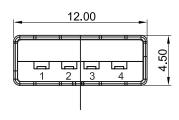
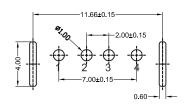
USB Straight, Male, 4 Pins, A Type US-04A138-M Series



Recommended P.C. Board Hole Layout





Specifications

Current Rating: 1A

Insulation Resistance: 1000MΩ Min. as DC 500V.

Contact Resistance: 30mΩ Max.

Dielectric Withstanding Voltage: AC 500V for 1 minute

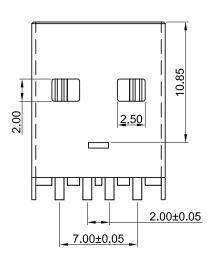
Operating Temperature: -40°C to +105°C

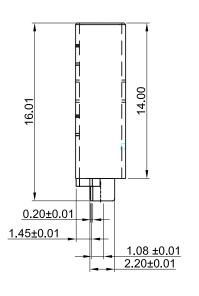
Housing: PBT, UL94-V0 rated Terminal: Brass, T=0.20mm Shell: SPCC, T=0.35mm

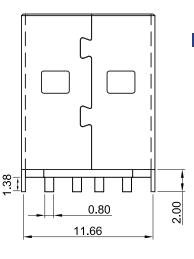
Plating: Gold Flash 1µ" on Contacts, Tin on Solder Tails

Shell Plating: Nickel

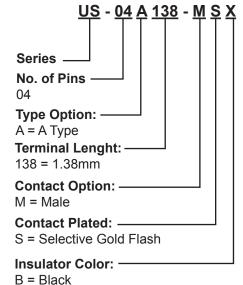
W = White







Part Numbering System



Pin Definition				
Pin	Name	Cable Color	Description	
1	VCC	Red	+5V	
2	USBN	White	Data-	
3	USBP	Green	Data+	
4	GND	Black	Ground	

General Tolerance		
X. ± 0.50	X.° ± 5°	
.X ± 0.20	.X° ± 2°	
.XX ± 0.10	.XX° ± 1°	
Units : mm		

Rev. No.: PN10-2